

# **Pocket Bag**

Design & work: Kokka Fabric

Size: 15cm (w) 34cm (l)

### **Materials:**

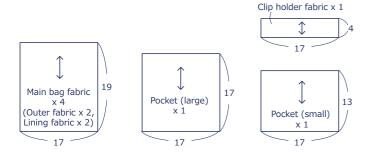
☐ Fabric: 30cm (108cm wide) ☐ Clip (two pieces): One pair

Fabric shown for this sample:

Bag in yellow fabric: P33700-701 (C) Bag in blue fabric: P33700-701 (B)

## **Cutting Layout**

All measurements are in centimeters (cm). Includes seam allowance.

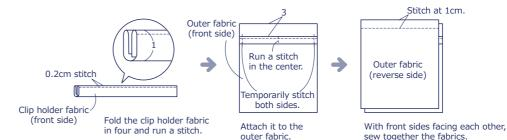


## have fun with KOKKA fabric! produced by

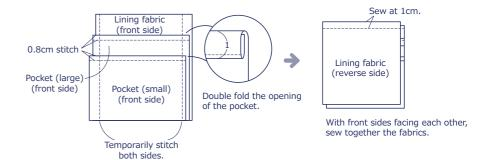
# kokka-fabric.com

### **Instructions**

### 1. Attach the clip holder fabric on the back of the main bag's outer fabric.



### 2. Attach the pocket to the lining fabric of the main bag.



#### 3. Piece together the outer fabric and lining fabric.

